

On-site industrial gases

Nitrogen & oxygen generators

5

AttarOper

A secure supply of nitrogen and oxygen

Whether your company is specialized in chemical manufacturing, electronics, laser cutting or food and beverage, a dependable supply of industrial gas is crucial. Compared to the on-demand delivery of gas bottles or tanks, on-site production of gas offers a wealth of advantages ranging from cost savings to continuous availability. Atlas Copco's advanced nitrogen and oxygen generators offer you the ultimate solution: flexible on-site production of industrial gas at the lowest possible cost.

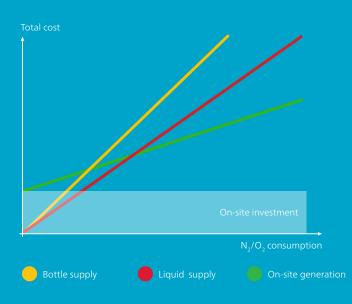


On-site vs. liquid or bottled gas

- Your own independent supply of industrial gas.
- Non-stop availability: 24 hours a day, 7 days a week.
- Significant economies of scale and lower operational costs: no rental charges, transport expenses and bulk user evaporation losses.
- No safety hazards when handling high pressure cylinders.
- Easy integration within existing compressed air installations.

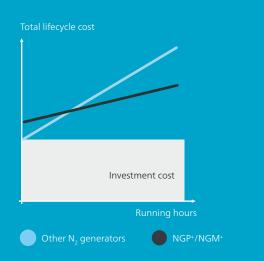
Liquid/bottled gas	On-site generation
Lease tank	Capital
N ₂	Energy
Transport	Maintenance
0.1-0.8 EUR/m ³ (*)	0.02-0.15 EUR/m³(**)
N ₂ : 99.999%	N ₂ : 95-99.999%

(*) Industry average, other price settings might apply. (**) Depending on purity and electricity cost.



High reliability

- Proven technology: simple, reliable and durable.
- The exact purity your application demands.
- Low operating costs for extra cost-efficiency.
- World-class expertise in a unique market offer from compressed air to gas.



With an air factor* of 1.8 (at 95%) to 5.5 (at 99.999%) and a special cycle time modulation algorithm, the running cost of the new NGP⁺ can be reduced by 50%, compared to other N_2 generators.

* The air factor is calculated by dividing the inlet air your system needs by the amount of N_2 it produces. The lower the air factor, the more efficient your nitrogen generation.



New generation membrane & PSA generators will change the market

Atlas Copco's latest membrane and PSA generators extend the advantages of the current range. Total lifecycle cost consists of the initial investment cost of the on-site installation, the service cost, and the energy cost. The NGP/NGM range has the lowest investment cost.

However, with increasing running time, you are better advised to switch to the NGP⁺/NGM⁺ range to reduce energy costs.



Wide range of applications

- Food & beverage (storage & packaging).
- Pharmaceutical applications.
- Plastic injection molding.
- Electronics.
- Laser cutting.
- Semiconductor manufacturing.

- Chemical applications.
- Metal heat treatment.
- Cable & optical fiber industries.
- Glass industries.
- Fire prevention.
- Aquaculture.

Membrane: Compact all-in-one N₂ supply

Atlas Copco NGM/NGM⁺/NGMs nitrogen generators utilize proprietary membrane separation technology. The membrane separates compressed air into two streams: one is 95-99.9% pure nitrogen, and the other is oxygen enriched with carbon dioxide and other gases.



Instant supply of nitrogen between 95% and 99.9%

The generator separates air into component gases by passing inexpensive compressed air through semipermeable membranes consisting of bundles of individual hollow fibers.

Each fiber has a perfectly circular cross-section and a uniform bore through its center. Because the fibers are so small,

a large amount of fibers can be packed into a limited space, providing an extremely large membrane surface area that

can produce a relatively high volume product stream.

Outstandingly dry nitrogen

Compressed air is introduced into the center of the fibers at one end of the module and contacts the membrane as it flows through the fiber bores. Oxygen, water vapor and other trace gases easily permeate the membrane fiber and are discharged through a permeate port while the nitrogen is contained within the membrane and flows through the outlet port. Since water vapor permeates through the membrane as well, the nitrogen gas stream is very dry, with dewpoints as low as -50°C (-58°F).

> N₂ O₂, H₂O & other gases

PSA: Reliable and proven

Based on Pressure Swing Adsorption (PSA) technology, Atlas Copco's NGP/NGP⁺ nitrogen generators and OGP oxygen generators provide a continuous flow of nitrogen and oxygen at desired purity.



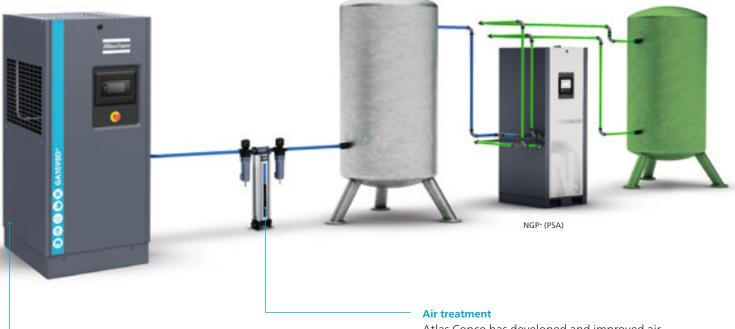
Total solutions from Atlas Copco

With a full range of nitrogen and oxygen generators to choose from, Atlas Copco brings you the right supply of nitrogen and oxygen to meet your specific needs and optimize your production process at the same time.

High quality compressed air

On-site nitrogen and oxygen generation requires the most reliable and efficient compressed air solution. Drawing on our vast experience, Atlas Copco has been leading the industry in compressed air technology for decades.

Typical installation: compressor with integrated dryer, pre-filter UD⁺, Active Carbon Tower QDT, dust filter, receiver, NGP⁺ nitrogen PSA generator, receiver.

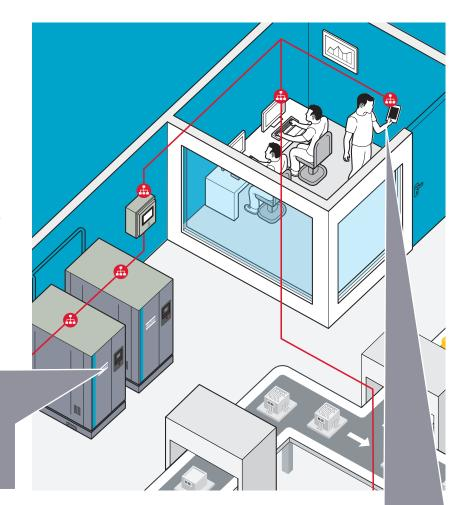


Oil-injected compressors

Integrated onto the production floor, Atlas Copco's oilinjected compressors provide a dependable flow of compressed air directly to the point of use. The GA range even comes with integrated dryer for high quality air. Built to perform in harsh environments, Atlas Copco compressors keep your production running smoothly and reliably: a very economical solution in combination with nitrogen and oxygen generators. Atlas Copco has developed and improved air compression and drying techniques. Whatever your installation, application or quality requirements, Atlas Copco can offer the right air treatment solution, including dryers (desiccant, refrigerant, membrane) and filters (coalescing, particle, active carbon).

Advanced monitoring, control & connectivity

Do you operate a smart factory or Industry 4.0 production environment? Atlas Copco's nitrogen and oxygen generators will fit right in. Their advanced monitoring, control and connectivity features allow you to optimize performance and efficiency.



Control

The Elektronikon^{*} operating system gives you numerous control and monitoring options to optimize compressor performance.

Always at your service

Atlas Copco is a truly global organization with support available in more than 160 countries. As a result, one of our 4850 field service engineers is never far away. We pride ourselves on the swift assistance that keeps your Atlas Copco nitrogen and oxygen system performing reliably and efficiently.

Service plan

Our service plans keep your Atlas Copco nitrogen and oxygen system in excellent shape.

Stand-by solutions

Atlas Copco help is available 24/7. We keep spare parts in stock so you are up and running again as quickly as possible.

Rental

Our specialty rental services meet your temporary compressed air needs. With Customer Centers strategically located around the globe, Atlas Copco Rental can provide a solution for virtually any application.

Connect SMARTLINK^{*}: Data Monitoring Program

- Remote monitoring system that helps you optimize your compressed air system and save energy and costs.
- Provides a complete insight in your compressed air network.
- Anticipates potential problems by warning you upfront.
- * Please contact your local sales representative for more information.

Membrane nitrogen generators (NGM, NGM⁺, NGMs)

Based on innovative membrane technology, Atlas Copco's membrane nitrogen generators are flexible enough to adapt to your specific applications. And with low operating costs they offer an excellent return on investment.

Ready to use

- Requires only a supply of dry compressed air.
- No specialist installation or commissioning.
- Fitted with pre-filtration, pressure gauges and flow meter to ensure accurate system monitoring at all times.

Cost savings

- Low operating expenses.
- No additional costs such as order processing, refills and delivery charges.
- Limited maintenance costs.

Exceptional convenience

- Continuous availability (24 hours a day, 7 days a week).
- Risk of production breakdown due to gas running out is eliminated.

Desired purity

- Nitrogen supply according to your need: from 5% to 0.1% oxygen content.
- Very easy to set up the device for other purity levels.

All-in-one

- Fully integrated package.
- Filters and oxygen sensor as standard.

High flow capacity

Ideal for applications such as fire prevention, tire inflation, oil & gas, marine, packaging and many more.

Long lifetime

- No aging.
- No heater.
- Lasting performance.



NGMs: efficiency in low flow nitrogen generation

If you don't need a generator with a high nitrogen flow and purity, the NGMs is your perfect solution. It meets your specific requirements with Atlas Copco quality, high efficiency, little maintenance and zero operational costs.



PSA nitrogen and oxygen generators (NGP, NGP⁺, OGP)

Atlas Copco's NGP, NGP⁺ and OGP nitrogen and oxygen generators are easy to install and use. They offer the required purity with a high flow capacity, making them suitable for a range of applications.

High flow capacity

The wide product range and gas flows exceeding 3,000 $\rm Nm^3/h$ (NGP/NGP+) make these generators ideal for a variety of demanding applications.

Ready to use

- Only requires a supply of dry compressed air.
- Plug-and-play.
- No specialist installation or commissioning.
- Fully automated and monitored including oxygen sensor as standard.
- Service-friendly.



Exceptional reliability

- Robust design.
- Continuous availability (24 hours a day, 7 days a week).
- Potential risk of production breakdown due to gas running out is eliminated.

Desired purity

- NGP/NGP⁺: nitrogen concentrations from 95% to 99.999%.
- OGP: oxygen concentrations from 90% to 95%.

Cost savings

- Low operating expenses.
- No additional costs such as order processing, refills and delivery charges.
- Limited maintenance costs.

New generation NGP⁺ nitrogen generators



1 Self-protective monitoring of the feed air quality

- Temperature.
- Pressure.
- Pressure dewpoint.
- Automatic feed air blow-off in case of contamination.

2 Premium energy efficiency

Air factor (air-to-nitrogen ratio) from 1.8 (95% N_2) to 5.5 (99.999% N_2).

3 Automatic start-up

- Minimum pressure valve with bypass nozzle for fast start-up.
- Eliminates risk of overflow and CMS damage.



4 Highest quality CMS

- High density due to packed bed technology.
- Top/bottom equalization.
- Protected by dedicated pressure sensor.





9

The most complete scope of supply

- Nitrogen flow meter as standard.
- Zirconia oxygen sensor with a long lifetime.
- Outlet pressure reducing valve.
- Nitrogen pressure dewpoint sensor available as an option.

8

Self-regulation and stable purity

- Automatically regulates to the requested nitrogen pressure and purity.
- Extremely easy to change purity.
- Off-spec nitrogen flushing.





7 Control and monitoring

- Remote start-stop.
- Modbus, Profibus and Ethernet.
- SMARTLINK.

6 Back flow pressurization

- In the pressurization phase nitrogen is used instead of air.
- No oxygen contamination of the CMS before adsorption phase starts.

The ultimate energy saver

5

• Stand-by mode in case no nitrogen is consumed.

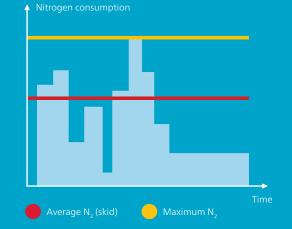
• Cycle time modulation algorithm = extended cycle time at low nitrogen demand = reduced air consumption at low nitrogen demand.

All-in-one high pressure nitrogen skid

The latest addition to Atlas Copco's specially developed equipment is the all-in-one high pressure nitrogen skid, a true alternative for liquid nitrogen or bottles. Combining a small footprint, easy installation, high reliability and supreme energy efficiency, this unique nitrogen skid truly stands out.


Ideal for a fluctuating nitrogen demand

This innovative nitrogen skid lets you store nitrogen at 40 bar for direct use or 300 bar for bottling. This allows you to base your production on your average nitrogen consumption rather than have your maximum capacity available at all times. This saves initial investment cost and drastically reduces your operating costs.



The all-in-one solution

All nitrogen skid components are built to Atlas Copco quality and efficiency standards. They are tested for optimal performance and reliability.





Laser cutting

Laser cutting requires a reliable supply of high pressure nitrogen. With its energy efficiency, ease of use and small footprint, the Atlas Copco 300-bar nitrogen skid is the ideal solution.

Nitrogen booster (40 or 300 bar)

Technical specifications NGM series

ТҮРЕ		Nitroge	n purity		Dimensions	: (W x D x H)	Weight		
		95%	96%	97%	mm	in	kg	lbs	
	FND Nm ³ /h	4.6	3.9	3.2					
NGMs 1	FND scfm	2.75	2.3	1.9	560 205 4450	22 44 45	56	122	
	SCFH	165	140	115	560 x 285 x 1150	22 x 11 x 45	56	123	
	Air factor	2	2.2	2.4					
	FND Nm ³ /h	9.6	7.9	6.5					
	FND scfm	5.7	4.7	3.9	560 205 4450	22 44 45	50	120	
NGMs 2	SCFH	345	284	233.5	560 x 285 x 1150	22 x 11 x 45	59	130	
	Air factor	2	2.2	2.4					
	FND Nm ³ /h	14	11.8	9.7			62		
NCM-2	FND scfm	8.4	7.1	5.8	560 x 285 x 1150	221145		126	
NGMs 3	SCFH	503	424	348		22 x 11 x 45		136	
	Air factor	2	2.2	2.4					
NGM 1	FND Nm ³ /h	11.9	9.7	7.6					
	FND scfm	6.9	5.7	4.4	820 x 772 x 2090	32.3 x 30.4 x 82.3	259	571	
	Air factor	2.6	3	3.5					
	FND Nm ³ /h	24.1	19.4	15.1		32.3 x 30.4 x 82.3 268			
NGM 2	FND scfm	14.1	11.3	8.8	820 x 772 x 2090		591		
	Air factor	2.6	3	3.5					
	FND Nm ³ /h	42.1	34.6	27.4		32.3 x 30.4 x 82.3			
NGM 3	FND scfm	24.6	20.2	16.0	820 x 772 x 2090		285	628	
	Air factor	2.6	3	3.5					
	FND Nm ³ /h	83.9	69.5	54.7		32.3 x 57.9 x 82.3	445		
NGM 4	FND scfm	48.9	40.5	31.9	820 x 1470 x 2090			981	
	Air factor	2.6	3	3.5					
	FND Nm ³ /h	126.0	104.0	82.1					
NGM 5	FND scfm	73.5	60.7	47.9	820 x 1470 x 2090	32.3 x 57.9 x 82.3	497	1096	
	Air factor	2.6	3	3.5					
	FND Nm ³ /h	168.1	138.6	109.1					
NGM 6	FND scfm	98.1	80.9	63.6	820 x 1470 x 2090	32.3 x 57.9 x 82.3	535	1179	
	Air factor	2.6	3	3.5					
	FND Nm ³ /h	209.9	173.2	136.4					
NGM 7	FND scfm	122.4	101.0	79.6	820 x 1470 x 2090	32.3 x 57.9 x 82.3	571	1259	
	Air factor	2.6	3	3.5					

Technical specifications NGM⁺ series

ТҮРЕ		Nitroge	n purity		Dimensions	(W x D x H)	Weight		
		95%	97%	99%	mm	in	kg	lbs	
	FND Nm ³ /h	24.3	16.5	8.5					
NGM 1 ⁺	FND scfm	14.1	9.6	4.9	820 x 772 x 2090	32.3 x 30.4 x 82.3	259	571	
	Air factor	2.2	2.7	4.2					
	FND Nm ³ /h	48.6	33.0	17.0					
NGM 2+	FND scfm	28.3	19.2	9.9	820 x 772 x 2090	32.3 x 30.4 x 82.3	268	591	
	Air factor	2.2	2.7	4.2					
	FND Nm ³ /h	72.9	49.5	25.5		32.3 x 30.4 x 82.3			
NGM 3 ⁺	FND scfm	42.4	28.8	14.8	820 x 772 x 2090		285	628	
	Air factor	2.2	2.7	4.2					
	FND Nm ³ /h	97.2	66.0	34.0		32.3 x 57.9 x 82.3			
NGM 4+	FND scfm	56.5	38.4	19.8	820 x 1470 x 2090		445	981	
	Air factor	2.2	2.7	4.2					
	FND Nm ³ /h	145.8	99.0	51.0		32.3 x 57.9 x 82.3			
NGM 5+	FND scfm	84.8	57.6	29.7	820 x 1470 x 2090		497	1096	
	Air factor	2.2	2.7	4.2					
	FND Nm ³ /h	194.4	132.0	68.0					
NGM 6 ⁺	FND scfm	113.0	76.7	39.5	820 x 1470 x 2090	32.3 x 57.9 x 82.3	535	1179	
	Air factor	2.2	2.7	4.2					
	FND Nm ³ /h	243.0	165.0	85.0					
NGM 7+	FND scfm	141.3	65.9	49.4	820 x 1470 x 2090	32.3 x 57.9 x 82.3	571	1259	
	Air factor	2.2	2.7	4.2					

FND: Free Nitrogen Delivery

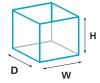
FND: Free Nitrogen Delivery Reference conditions Compressed air effective inlet pressure: 8 bar(g)/116 psi(g). Nitrogen outlet pressure: 6.5 bar(g)/94 psi(g). Ambient air temperature: 20°C/68°F. Pressure dewpoint inlet air: 3°C/37°F. Pressure dewpoint nitrogen: -50°C/-58°F. Minimum refrigerant dryer required to precondition inlet air. Typical nitrogen quality 1.2.1 according to ISO 8573-1:2010.

Operating limits

Minimum ambient temperature: 5°C/41°F. Maximum ambient temperature: 50°C/122°F.

Maximum compressed inlet air pressure 13 bar(g)/189 psi(g).

NGMs performance is based on 20°C/7 bar at membrane (1000Mbar) */-5%.



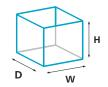
Technical specifications NGP⁺ series

	Nitrogen purit		y FN <mark>D (F</mark> r	FND (Free Nitrogen Delivery)					Dimensions	Weight					
TYPE		95%	97%	98%	99%	99.50%	99.90%	99.95%	99.99%	99.999%	mm	in	kg	lbs	
	FND scfm	11	8.3	7.1	5.7	4.8	3.3	2.5	1.9	1.1					
NGP 8+	FND Nm ³ /h	18	14	12	9.6	8.1	5.7	4.3	3.1	1.9	775 x 840 x 2015	30 x 33 x 79	276	609	
	Air factor	1.9	2.0	2.1	2.4	2.6	3.2	3.5	4.3	6.3					
NGP 10 ⁺	FND scfm FND Nm ³ /h	14 23	11 18	9.1 15	7.3 12	6.1 10	4.3 7.3	3.2 5.5	2.4 4.0	1.5 2.5	775 x 840 x 2015	30 x 33 x 79	289	637	
NGF TU	Air factor	1.9	2.0	2.1	2.4	2.6	3.2	3.5	4.0	6.3	775 X 840 X 2015	20 x 22 x 72	205	057	
	FND scfm	17	13	11	8.9	7.5	5.3	4.0	2.9	1.8			-		
NGP 12+	FND Nm ³ /h	29	22	19	15	13	8.9	6.7	4.9	3.0	775 x 840 x 2015	30 x 33 x 79	312	688	
	Air factor	1.9	2.0	2.1	2.4	2.6	3.2	3.5	4.3	6.3					
NCD 15+	FND scfm	21	17	14	11	9.5	6.7	5.0	3.7	2.3	775 0 40 2015	202270	225	700	
NGP 15+	FND Nm ³ /h Air factor	36 1.9	28 2.0	24 2.1	19 2.4	16 2.6	11 3.2	8.5 3.5	6.3 4.3	3.8 6.3	775 x 840 x 2015	30 x 33 x 79	335	739	
	FND scfm	28	21	18	15	12	8.6	6.5	4.8	2.9					
NGP 20+	FND Nm ³ /h	47	36	31	25	21	15	11	8.1	4.9	775 x 840 x 2015	30 x 33 x 79	367	809	
	Air factor	1.9	2.0	2.1	2.4	2.6	3.2	3.5	4.3	6.3					
NCDOF	FND scfm	34	26	22	18	15	11	7.9	5.8	3.6	775 040 2045	20. 22. 70			
NGP 25+	FND Nm ³ /h Air factor	57 1.9	44 2.0	38 2.1	30 2.4	25 2.6	18 3.2	13 3.5	9.9 4.3	6.0 6.3	775 x 840 x 2015	30 x 33 x 79	410	904	
	FND scfm	41	32	2.1	2.4	18	13	9.7	7.1	4.7					
NGP 30+	FND Nm ³ /h	70	54	46	37	31	22	16	12	8.0	1400 x 840 x 2015	55 x 33 x 79	208	1341	
	Air factor	1.9	2.0	2.1	2.4	2.6	3.2	3.5	4.3	5.6					
NCDOT	FND scfm	51	39	33	27	23	16	12	8.7	5.7	4.400 0.10 0.10				
NGP 35+	FND Nm ³ /h Air factor	86 1.9	66 2.0	57 2.1	46 2.4	38 2.6	27 3.2	20	15 4.3	9.7 5.6	1400 x 840 x 2015	55 x 33 x 79	648	1429	
	FND scfm	55	43	36	2.4	2.0	17	3.5	9.5	6.2					
NGP 40+	FND Nm ³ /h	94	72	62	50	42	29	22	16	11	1400 x 840 x 2015	55 x 33 x 79	681	1502	
	Air factor	1.9	2.0	2.1	2.4	2.6	3.2	3.5	4.3	5.6					
	FND scfm	68	52	45	36	30	21	16	12	7.6					
NGP 50+	FND Nm ³ /h	115	89	76	61	51	36	27	20	13	1400 x 840 x 2015	55 x 33 x 79	734	1618	
	Air factor FND scfm	1.9 76	2.0 58	2.1 51	2.4 40	2.6 34	3.2 24	3.5 19	4.3 14	5.6 9.4					
NGP 60+	FND Nm ³ /h	129	99	86	68	57	41	33	24	16	1400 x 970 x 2015	55 x 38 x 79	764	1685	
	Air factor	1.9	2.1	2.2	2.4	2.7	3.3	3.5	4.3	5.6					
	FND scfm	93	72	62	49	41	29	24	17	11		55 x 38 x 79			
NGP 70 ⁺	FND Nm ³ /h	158	122	105	83	70	50	40	30	19	1400 x 970 x 2015		1039	2291	
	Air factor FND scfm	1.9	2.1 91	2.2 72	2.4 59	2.7 51	3.3 36	3.5 29	4.3 21	5.6 13					
NGP 85+	FND Nm ³ /h		154	122	100	87	62	49	36	23	1400 x 970 x 2015	400 x 970 x 2015 55 x 38 x 79	1209	2666	
	Air factor		2.0	2.2	2.4	2.6	3.2	3.3	3.9	5.5					
	FND scfm		95	83	65	55	39	32	23	15					
NGP 100+	FND Nm ³ /h		162	140	111	94	66	54	40	26	1400 x 970 x 2015 55 x 38 x 79	55 x 38 x 79	1209	2666	
	Air factor FND scfm	- 306	2.1 248	2.2 215	2.4 176	2.7 149	3.3 106	3.5 81	4.3 62	5.6 40					
NGP 240+	FND Scill FND Nm ³ /h	520	422	365	299	252	180	138	106	68	2230 x 1800 x 2610	88 x 71 x 103	3200	7055	
	Air factor	1.8	2.0	2.1	2.3	2.6	3.1	3.3	4.0	5.3					
	FND scfm	394	320	277	227	192	137	105	80	51					
NGP 300*	FND Nm ³ /h	670	543	470	385	325	232	178	136	87	2570 x 1800 x 2640	101 x 71 x 104	3800	8378	
	Air factor FND scfm	1.8 479	2.0 388	2.1 336	2.3 275	2.6 233	3.1 166	3.3 127	4.0 97	5.3 63					
NGP 360+	FND Scim	813	660	571	468	395	282	216	165	106	2650 x 1800 x 2625	104 x 71 x 103	4800	10582	
	Air factor	1.8	2.0	2.1	2.3	2.6	3.1	3.3	4.0	5.3					
	FND scfm	564	458	396	324	274	196	150	115	74					
NGP 450+	FND Nm ³ /h	959	778	673	551	466	333	255	195	125	2720 x 2300 x 3020	107 x 91 x 119	6400	14110	
	Air factor	1.8	2.0	2.1	2.3	2.6	3.1	3.3	4.0	5.3					
NGP 550+	FND scfm FND Nm ³ /h	694 1178	563 956	487 827	399 677	337 572	241 409	184 313	141 240	91 154	2850 x 2300 x 3050	112 x 91 x 120	7000	15432	
	Air factor	1.8	2.0	2.1	2.3	2.6	3.1	3.3	4.0	5.3	2330 / 2300 / 3030		, 300	.5 752	
	FND scfm	811	658	569	466	394	282	216	165	106					
NGP 650+	FND Nm ³ /h	1378	1118	967	792	670	478	366	280	180	2900 x 2300 x 3040	114 x 91 x 120	7700	16976	
	Air factor	1.8	2.0	2.1	2.3	2.6	3.1	3.3	4.0	5.3					
NGP 800+	FND scfm FND Nm ³ /h	1048 1780	850 1444	735 1249	602 1023	509 865	364 618	278 473	213 362	137 232	3460 x 3120 x 3970	136 x 123 x 156	10300	22708	
	Air factor	1/80	2.0	2.2	2.4	2.6	3.2	3.4	4.1	5.4	5-100 × 5120 × 5570	001 8 621 8 001	10500	22/00	
	FND scfm	1329	1078	932	764	646	461	353	270	173					
NGP 1000+	FND Nm ³ /h	2258	1831	1584	1298	1097	784	600	459	295	3660 x 3120 x 4175	144 x 123 x 164	12000	26455	
	Air factor	1.8	2.0	2.2	2.4	2.6	3.2	3.4	4.1	5.4					
NGP 1300+	FND scfm FND Nm ³ /h	1690 2871	1371 2329	1186 2014	971 1650	821 1395	586 996	449 762	344 584	221 375	3860 x 3120 x 4405	152 x 123 x 173	14200	31306	
INGL 1200.	Air factor	1.8	2329	2014	2.4	2.6	3.2	3.4	4.1	5.4	5800 x 5120 x 4405	132 x 123 X 173	14200	סטנוכ	
	7 an fuctor		2.0	2.2	2.7	2.0	5.2	5.7	6.1	5.4					

FND: Free Nitrogen Delivery Reference conditions Compressed air effective inlet pressure: 7.5 bar(g)/108 psi(g) Compressed air effective inlet pressure: 7.5 bar(g)/108 psi(g) for NGP, 7 bar(g)/102 psi(g) for NGP⁺. Nitrogen outlet pressure: 6 bar(g)/87 psi(g). Ambient air temperature: $20^{\circ}C/68^{\circ}F$. Pressure dewpoint inlet air: $3^{\circ}C/37^{\circ}F$. Pressure dewpoint nitrogen: $-50^{\circ}C/-58^{\circ}F$. Unit inlet air quality 1.4.1 according to ISO 8573-1:2010. Minimum refrigerant dryer required to precondition inlet air. Typical nitrogen quality 1.2.1 according to ISO 8573-1:2010.

Operating limits

Minimum ambient temperature: 5°C/41°F. Maximum ambient temperature: 45°C/113°F for NGP, 60°C/140°F for NGP⁺. Maximum compressed inlet air pressure 10 bar(g)/145 psi(g) for NGP, 13 bar/189 psi(g) for NGP⁺.



Technical specifications NGP series

ТҮРЕ	Nitrogen purity FND (Free Nitrogen Delivery)								Dimensions	; (W x D x H)	Weight				
IYPE		95%	97%	98%	99%	99.50%	99.90%	99.95%	99.99%	99.999%	mm	in	kg	lbs	
NGP 10	FND scfm	13.1	10.2	8.6	6.6	5.4	3.5	2.6	1.8	1.0	798 x 840 x 2022	31.4 x 33.1 x 79.6	244	538	
	FND Nm ³ /h	22.3	17.4	14.6	11.3	9.1	5.9	4.4	3.1	1.7	750704072022	51.475.55.1775.6	244	550	
NGP 12	FND scfm	16.9	13.2	11.1	8.5	6.9	4.5	3.4	2.3	1.3	798 x 840 x 2022	31.4 x 33.1 x 79.6	257	567	
	FND Nm ³ /h	28.8	22.4	18.8	14.5	11.7	7.6	5.7	3.9	2.2					
NGP 15	FND scfm	20.7	16.1	13.5	10.4	8.4	5.5	4.1	2.8	1.6	798 x 840 x 2022	31.4 x 33.1 x 79.6	270	595	
	FND Nm ³ /h	35.2	27.4	23.0	17.7	14.3	9.3	7.0	4.8	2.7					
NGP 20	FND scfm	26.3	20.5	17.2	13.2	10.7	6.9	5.2	3.6	2.0	798 x 840 x 2022	31.4 x 33.1 x 79.6	306	675	
	FND Nm ³ /h	44.7	34.9	29.3	22.5	18.2	11.8	8.9	6.1	3.4					
NGP 25	FND scfm	33.8	26.4	22.1	17.1	13.8	8.9	6.7	4.6	2.6	798 x 840 x 2022	31.4 x 33.1 x 79.6	339	747	
	FND Nm ³ /h	57.5	44.9	37.6	29.0	23.4	15.2	11.4 8.2	7.9 5.7	4.4					
NGP 30	FND scfm FND Nm ³ /h	41.3 70.3	32.3 54.9	27.0 46.0	20.9 35.5	16.8 28.6	10.9 18.6	8.2	<u> </u>	3.1 5.3	798 x 840 x 2022	31.4 x 33.1 x 79.6	360	794	
	FND Nm ⁻ /n	50.7	39.6	33.2	25.6	28.6	13.4	14.0	7.3	5.3 4.2					
NGP 35	FND Scim	86.3	67.3	56.5	43.5	20.6	22.8	17.1	12.4	4.2	798 x 840 x 2022	31.4 x 33.1 x 79.6	599	1321	
	FND scfm	62.0	48.4	40.6	31.3	25.2	16.4	12.3	8.9	5.1	-				
NGP 40	FND Scim	105.5	82.3	69.1	53.2	42.9	27.9	20.9	15.2	8.7	798 x 840 x 2022	31.4 x 33.1 x 79.6	627	1382	
	FND scfm	67.6	52.7	44.3	34.1	27.5	17.9	13.4	9.7	6.7 5.6	-				
NGP 50	FND Nm ³ /h	115.0	89.7	75.3	58.0	46.8	30.4	22.8	16.5	9.5	798 x 840 x 2022	31.4 x 33.1 x 79.6	663	1462	
	FND scfm	82.7	52.7	44.3	34.1	27.5	17.9	13.4	9.7	5.6	798 x 840 x 2022				
NGP 60	FND Nm ³ /h	140.7	109.8	92.1	70.9	57.2	37.2	27.9	20.2	11.6		31.4 x 33.1 x 79.6	716	1579	
	FND scfm	93.9	71.3	60.4	51.2	41.3	26.8	19.1	13.6	8.3	-				
NGP 70	FND Nm ³ /h	159.7	121.2	102.7	87.0	70.2	45.6	32.5	23.1	14.2	798 x 840 x 2022	798 x 840 x 2022	31.4 x 33.1 x 79.6	805	1775
	FND scfm	-	71.3	60.4	51.2	41.3	26.8	19.1	13.6	8.3					
NGP 85	FND Nm ³ /h		148.3	125.6	106.4	85.8	55.8	39.8	28.3	17.4	798 x 840 x 2022	31.4 x 33.1 x 79.6	1018	2244	
	FND scfm		-	73.9	62.6	50.5	32.8	23.4	16.6	10.2					
NGP 100	FND Nm ³ /h		-	138.1	108.8	91.2	59.1	46.5	34.0	20.5	798 x 840 x 2022	31.4 x 33.1 x 79.6	1191	2626	
1000 445	FND scfm		-	-	64.0	53.6	34.8	27.3	20.0	12.1	700 040 0000	24.4.22.4.70.6	4404	2626	
NGP 115	FND Nm ³ /h	-	-	-	126.5	104.2	64.7	53.0	37.7	23.3	798 x 840 x 2022	31.4 x 33.1 x 79.6	1191	2626	
NCD 430	FND scfm	580.5	454.9	371.1	311.3	251.4	167.5	122.6	83.9	36.4	124025202160	40.000.2124.4	4200	9259	
NGP 420	FND Nm ³ /h	986.8	773.2	630.8	529.0	427.3	284.9	254.3	142.2	62.1	1240 x 2520 x 3160	48.8 x 99.2 x 124.4	4200	9259	
NGP 550	FND scfm	748.1	592.6	493.9	413.0	326.2	227.5	173.7	115.0	48.5	1420 x 2880 x 3330	55.9 x 113.4 x 131.1	4900	10803	
UCC TEN	FND Nm ³ /h	1271.7	1007.2	839.3	702.0	554.5	386.6	360.1	195.3	82.4	1420 X 2000 X 3330	JJ.JX 113.4X 131.1	4900	10005	
NGP 900	FND scfm	1167.2	868.0	748.3	628.4	538.6	347.1	257.3	179.6	73.1	2480 x 2520 x 3160	97.6 x 99.2 x 124.4	8400	18519	
NGF 900	FND Nm ³ /h	1983.9	1475.2	1271.7	1068.2	915.6	590.1	534.1	305.2	124.1	2400 X 2520 X 5100	57.0 X 55.2 X 124.4	0400	10319	
NGP 1100	FND scfm	1556.3	1197.1	957.8	808.0	658.5	418.9	305.2	227.5	77.7	2840 x 2880 x 3330	111.8 x 113.4 x 131.1	9800	21605	
NGF 1100	FND Nm ³ /h	2645.1	2034.7	1627.8	1373.4	1119.1	712.2	632.8	386.6	132.3	2040 X 2000 X 3330	111.0 X 113.4 X 131.1	5000	21005	

Technical specifications OGP series

ТҮРЕ		Oxygen purity FOD (F	ree Oxygen Delivery	')	Dimensions	s (W x D x H)	Weight		
ITPE		90%	93%	95%	mm	in	kg	lbs	
OGP 2	FOD Nm ³ /h	2.1	1.6	1.5	600 x 600 x 1550	23.6 x 23.6 x 61.0	100	220	
OGF 2	FOD scfm	1.3	1.1	0.8	000 x 000 x 1550	23.0 x 23.0 x 01.0	100	220	
OGP 3	FOD Nm ³ /h	3.2	2.5	2.5	600 x 600 x 1600	23.6 x 23.6 x 63.0	150	331	
001.5	FOD scfm	1.9	1.5	1.5	000 x 000 x 1000	23.0 × 23.0 × 03.0	001	150	
OGP 4	FOD Nm ³ /h	4.0	3.6	3.2	600 x 600 x 1650	23.6 x 23.6 x 65.0	180	397	
0014	FOD scfm	2.3	2.1	1.9	000 x 000 x 1050	25.0 x 25.0 x 05.0	100	557	
OGP 5	FOD Nm ³ /h	4.7	4.3	4.0	700 x 700 x 1900	27.6 x 27.6 x 74.8	230	507	
001 5	FOD scfm	2.8	2.5	2.3	700 x 700 x 1500	27.0 X 27.0 X 74.0	250	507	
OPG 6	FOD Nm ³ /h	6.5	5.8	5.4	800 x 900 x 1750	31.5 x 35.4 x 68.9	400	882	
0100	FOD scfm	3.8	3.4	3.2	000 x 500 x 17 50	51.5 × 55.4 × 66.5	400	002	
OGP 8	FOD Nm ³ /h	7.9	7.2	6.8	800 x 900 x 1750	31.5 x 35.4 x 68.9	700	1543	
0010	FOD scfm	4.7	4.2	4.0	000 x 500 x 17 50	51.5 × 55.4 × 66.5	700	1545	
OGP 10	FOD Nm ³ /h	9.7	9.0	8.3	900 x 1200 x 2100	35.4 x 47.2 x 82.7	950	2094	
	FOD scfm	5.7	5.3	4.9				2054	
OGP 14	FOD Nm ³ /h	14.4	13.3	12.2	900 x 1200 x 2100	35.4 x 47.2 x 82.7	950	2094	
00114	FOD scfm	8.5	7.8	7.2		55.1X 17.2 X 62.7		2054	
OGP 18	FOD Nm ³ /h	15.5	18.4	18.4	900 x 1300 x 2400	35.4 x 51.1 x 94.5	1150	2535	
	FOD scfm	9.1	10.8	10.8		33.1.4.3 1.1.4.3 1.3	1150	2333	
OGP 20	FOD Nm ³ /h	20.5	19.4	18.4	1000 x 1300 x 2400	39.4 x 51.1 x 94.5	1150	2535	
001 20	FOD scfm	12.1	11.4	10.8		33.1.03.1.1.03.1.3	1150	2333	
OGP 23	FOD Nm ³ /h	23.4	21.2	20.5	1000 x 1300 x 3200	39.4 x 51.1 x 126.0	1350	2976	
00.25	FOD scfm	13.8	12.5	12.1	1000 x 1300 x 3200	55.1X51.1X120.0		257.0	
OGP 29	FOD Nm ³ /h	29.2	27.7	26.3	1000 x 2000 x 2500	39.4 x 78.7 x 98.4	1850	4079	
	FOD scfm	17.2	16.3	15.5					
OGP 35	FOD Nm ³ /h	35.3	33.1	31.7	1000 x 2000 x 2500	39.4 x 78.7 x 98.4	2150	4740	
00.55	FOD scfm	20.8	19.5	18.6	1000 x 2000 x 2000	55.1X70.7X50.1	2150	17.10	
OGP 45	FOD Nm ³ /h	45.4	42.8	39.2	1000 x 2000 x 3400	39.4 x 78.7 x 134.0	3500	7716	
	FOD scfm	26.7	25.2	23.1					
OGP 55	FOD Nm ³ /h	55.8	51.8	49.0	1000 x 2000 x 3400	39.4 x 78.7 x 134.0	3500	7716	
	FOD scfm	32.8	30.5	28.8					
OGP 65	FOD Nm ³ /h	66.2	64.1	56.9	1000 x 2000 x 3400	39.4 x 78.7 x 134.0	3500	7716	
	FOD scfm	39.0	37.7	33.5					
OGP 84	FOD Nm ³ /h	85.3	79.2	74.2	2400 x 2200 x 3200	94.5 x 86.6 x 126.0	4200	9259	
	FOD scfm	50.2	46.6	43.6					
OGP 105	FOD Nm ³ /h	106.9	101.9	93.6	2400 x 2400 x 3300	94.5 x 94.5 x 130.0	4900	10803	
	FOD scfm	62.9	59.9	55.1					
OGP 160	FOD Nm ³ /h	157.7	154.8	143.6	4000 x 4000 x 3200	157.5 x 157.5 x 126.0	8000	17637	
	FOD scfm	92.8	91.1	84.5					
OGP 200	FOD Nm ³ /h	203.8	188.3	175.0	4000 x 4000 x 3300	157.5 x 157.5 x 130.0	9400	20723	
	FOD scfm	119.9	110.8	102.9	1000 / 4000 / 5500				

FOD: Free Oxygen Delivery Reference conditions

Compressed air effective inlet pressure: 7.5 bar(g)/108 psi(g). Oxygen outlet pressure: 5 bar(g)/72 psi(g). Ambient air temperature: 20°C/68°F. Pressure dewpoint inlet air: 3°C/37°F. Pressure dewpoint oxygen: -50°C/-58°F. Unit inlet in prublic 14 depending to 150°C72 1:2010.

Unit inlet air quality 1.4.1 according to ISO 8573-1:2010. Minimum refrigerant dryer required to precondition inlet air.

Typical oxygen quality 1.2.1 according to ISO 8573-1:2010.

Operating limits Minimum ambient temperature: 5°C/41°F.

Maximum ambient temperature: 45°C/113°F. Maximum compressed inlet air pressure 10 bar(g)/145 psi(g).





vww.atlascopco.com